H1 2023 Results Wednesday July 26, 2023



Disclaimer

This document contains forward-looking statements that involve risks and uncertainties, including references, concerning the Group's expected growth and profitability in the future which may significantly impact the expected performance indicated in the forward-looking statements. These risks and uncertainties are linked to factors out of the control of the Company and not precisely estimated, such as market conditions or competitors' behaviours. Any forward-looking statements made in this document are statements about Worldline's beliefs and expectations and should be evaluated as such. Forward-looking statements include statements that may relate to Worldline's plans, objectives, strategies, goals, future events, future revenues or synergies, or performance, and other information that is not historical information. Actual events or results may differ from those described in this document due to a number of risks and uncertainties that are described within the 2022 Universal Registration Document filed with the French Autorité des marchés financiers (AMF) on April 28, 2023 under the filling number: D.23-0371, and modified in its last version published on May 17, 2023.

Revenue organic growth and Operating Margin before Depreciation and Amortization (OMDA) improvement are presented at constant scope and exchange rate. OMDA is presented as defined in the 2022 Universal Registration Document. All amounts are presented in € million without decimal. This may in certain circumstances lead to non-material differences between the sum of the figures and the subtotals that appear in the tables. 2023 objectives are expressed at constant scope and exchange rates and according to Group's accounting standards.

Worldline does not undertake, and specifically disclaims, any obligation or responsibility to update or amend any of the information above except as otherwise required by law.

This document is disseminated for information purposes only and does not constitute an offer to purchase, or a solicitation of an offer to sell, any securities in the United States or any other jurisdiction. Securities may not be offered or sold in the United States unless they have been registered under the U.S. Securities Act of 1933, as amended (the "U.S. Securities Act") or the securities laws of any U.S. state, or are exempt from registration. The securities that may be offered in any transaction have not been and will not be registered under the U.S. Securities Act or the securities laws of any U.S. state and Worldline does not intend to make a public offering of any such securities in the United States.

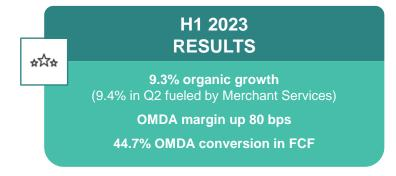






H1 2023 highlights

Good start of the year in line with our full year guidance









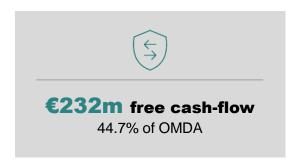


H1 2023 key financial highlights

Full execution of our 2023 trajectory











^{*} Normalized figures adjusted for (Group share): staff reorganization, rationalization, integration & acquisition costs, equity-based compensation, customer relationships & patents amortization



Strategic initiatives

Geographical expansion and reinforcement of existing positions

Geographical expansion into new markets



Reinforcement in existing markets



Strategic rationale

- Powerful access to an attractive market Largest payment market in Continental Europe with c.€700bn MSV
- Flagship partnership with one of the largest European banking Group

One of the leading payment player in France with 12bn Tx (issuing + Acq.)

- Strong domestic distribution network
 39 CA regional banks and LCL, supported by 16,000 banking advisors
- New long term growth engine combining WL payment tech expertise and CA distribution network

Strategic rationale

- Very attractive Italian market
 Cash penetration still very high (>50% of payment volumes)
- Strong add-on to our existing Italian JV
 c.15,000 merchants generating c.40m Tx/y or c.€2,0bn MSV
- Long-term commercial distribution partnership
 Leveraging Banco Desio banking network of more than 250 branches

Status update

Worldline work councils'

consultation finalized and advice obtained

Antitrust filling in progress

Signing expected in Q3 2023

Closing expected in Q4 2023

Status update

Closing completed end-March 2023

Merchants migration ongoing and to be finalized during Q3 2023

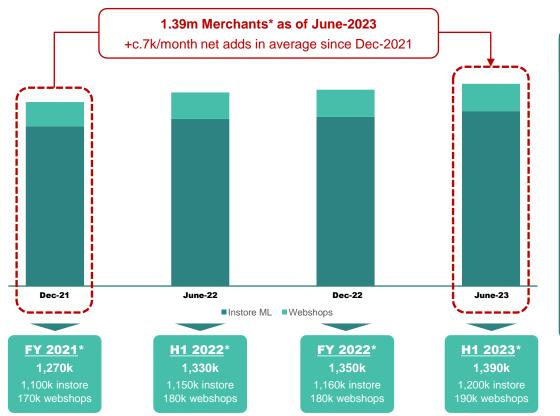






Solid dynamic in Worldline acquiring merchants' base

+c.40k new merchants onboarded since beginning of 2023



Unmatched access to the European retail and reinforced competitive positioning

+40k net merchants in H1'23

fully in line with our 3y plan trajectory

>120k net merchants vs Dec-2021 onboarded in WL platform

c.7k net new merchants per month in average

Strong dynamic in both instore & online

*Number of merchants corresponds to single merchant or to the number of stores if a single merchant owns several stores and is proforma including Axepta, Handelsbanken and Eurobank since December 2021 and excluding ANZ and Banco Desio still in migration process



Q2'23 focus on MS commercial activity

Market share gains with existing and new large clients and offering & solutions enlargement with key partnerships signed

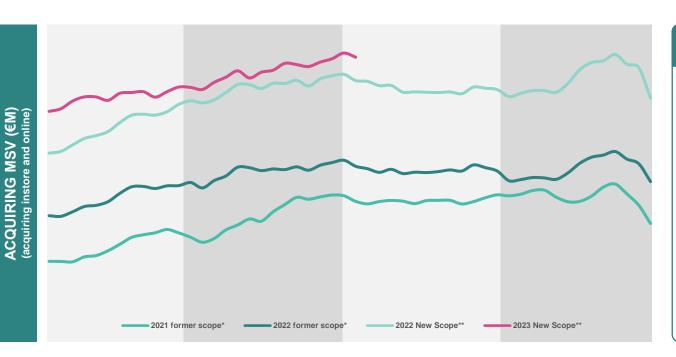






Acquiring MSV growth in H1 2023

Solid growth on a more normalized basis



Strong MSV growth in H1'23

Worldline own acquiring MSV H1'23 €220bn

+c.10% vs 2022

<u>Transaction volumes fueled by</u> both instore and online

Instore MSV +7% vs 2022 Online MSV +15% vs 2022

Beginning of Q3'23
still in a solid trajectory driven
by instore and online

NB: Rolling 3-week average transaction volumes in euro millions on acquiring activities

(*) Former scope: Excluding ANZ, Axepta and Eurobank

(**) New scope: Including ANZ, Axepta and Eurobank



Focus on innovations driven by A.I.

Solutions already in motion and evaluation of possible Gen-A.I. use cases at scale



A.I. already in motion in WL offerings

Fraud management tools improving authorization rates

Security and strong authentication enriching reliability & user experience

Churn predictivity allowing improvement of retention rates

Targeting

increasing efficiency in new merchant wins

Innovation in the heart of our roadmap



Gen A.I. opening new fields of growth & efficiency

Merchants onboarding accelerated KYC through added automation

VAS

Real-time evolutive data centric dashboard

Coding and SW developments accelerated go-to-market solutions

Customer servicesIncreased UX and clients' satisfaction

A.I. already developed at scale in WL offerings improving performance of our solutions

Gen A.I. under assessment with several POC to determine potential use cases at scale





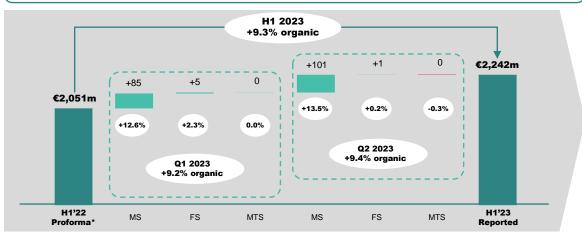


H1 2023 financial performance

Global business lines revenue overview and building blocks

H1 2023 Group Revenue (in €m) H₁ 2023 H1 2022* **Organic Growth** Merchant services 1.607 1.421 +13.1% Financial services 464 458 +1.2% MeTS 171 171 -0.2% Worldline +9.3% 2,242 2,051

^{*} At constant scope and June 2023 YTD average exchange rates



H1 2023 dynamics

9.3% organic growth in H1'23 of which 9.4% in Q2'23

Merchant Services up 13.1% supported by a solid 13.5% organic growth in Q2 fueled by all segments (commercial acquiring and acceptance solutions) while our Digital Commerce activities show a robust performance being no more impacted by the stop of Russian activities in 2022

Financial Services up 1.2%

in line with expectations with a soft Q2 benefitting from a good dynamic in transaction volumes while pipeline conversion lengthens due to longer sales cycle despite a high quality of opportunities

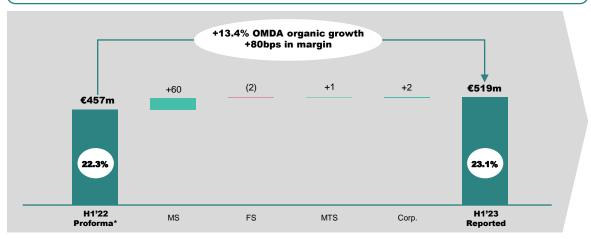
Mobility & e-Transactional Services stable as in Q1 with a solid underlying growth fueled by a dynamic commercial activity and good volumes while the re-insourcing of a telco contract in France continues to weight on the overall performance in Q2



H1 2023 financial performance

Global business lines OMDA overview and building blocks

H1 2023 Group OMDA						
(in €m)		H1 2023	H1 2022*	H1'23 margin	Vs. H1'22	
Merchant services	뮸	399	339	24.8%	+100 bps	
Financial services	©	127	129	27.4%	(70) bps	
MeTS	3	22	22	13.1%	+50 bps	
Corporate		(30)	(32)	(1.3%)	+30 bps	
Worldline		519	457	23.1%	+80 bps	



H1 2023 dynamics

OMDA up 13.4% to €518m

Margin up 80bps to 23.1%

Global OMDA generation phasing fully in line with the full-year trajectory

MS accelerated growth in H1 delivering solid OMDA expansion on the back of operating leverage

and synergies compensating cost headwinds
FS OMDA contribution impacted in H1

by the soft revenue growth in an inflationary environment impacting the costs base

MTS OMDA generation

slowed by inflation effects on the cost base despite productivity improvement

Corporate costs decrease

reflecting costs mitigation measures implemented since 2022

Ingenico synergies fully on-track



for a Trusted World

Income statement

In €M	H1'23	H1'22*
OMDA	518	468
Depreciations & Amortizations	(153)	(122)
Other operating income and expenses	(245)	(228)
o.w. integration and acquisition costs	(70)	(72)
o.w. Customer relationships and patents amortization	(133)	(110)
Operating income	120	118
Net finance costs	(15)	(41)
Income tax expense	(25)	(18)
Non-controlling interests & share of associates	1	(5)
Net Income – Group share**	81	53
Net income from discontinued operations	-	(95)
Net Income – Group share	81	(42)
Normalized Net income – Group share**	243	213
Normalized diluted EPS (€)	0.84	0.76

HLIGHTS

- Operating income mainly impacted by acquisition and post acquisition, and integration of new scope acquired:
 - €70m of integration and acquisition costs
 - €133m Customer relationships and patents amortization
- Net finance cost decreased related to:
 - o H1'22: €17m negative impact from FX and hyperinflation
 - H1'23: €11m positive one-off impact from the debt redemption executed and €7m positive effect from treasury optimization
- 23.5% annualized effective tax rate stable vs 23.4% in H1'22
- Non-controlling interests mainly related to the participation in Payone, but offset by negative contribution of newly acquired scope impacted by integration costs
- €243m Normalized net income group share
- Normalized diluted EPS up 11% to €0.84 p.s.



^{*} H1'22 reported

^{**} Normalized net income Group share on continued operations

Digital Payments
for a Trusted World

Free cash-flow

In €M	H1'23	H1'22*
OMDA	519	468
Lease obligations	(47)	(31)
Working capital change	77	86
Capex	(176)	(140)
Integration and transaction costs	(77)	(72)
Reorganization, rationalization & associated costs	(18)	(11)
Interest paid	8	(12)
Tax Paid	(51)	(38)
Others	(3)	(20)
Free Cash-Flow	232	230
OMDA conversion rate (%)	44.7%	49.0%

HIGHLIGHTS

- Capex representing 7.8% of revenue vs. 6.9% in H1'22 and in line with expected full-year trajectory of 7% target
- Positive €77m change in Working Capital that should be more normalized in H2 2023
- Integration costs mainly related to Ingenico past acquisition and post acquisition costs on other recent acquisitions
- €51m tax paid related to payments concerning H1'23 but as well some payments related to past accounting exercises (tax payment adjustments)
- €232m Free cash-Flow
- OMDA conversion rate of 44.7% in line of the expected FY'23 pattern

Increase in OMDA contribution

^{*} H1 2022 reported

Net debt evolution

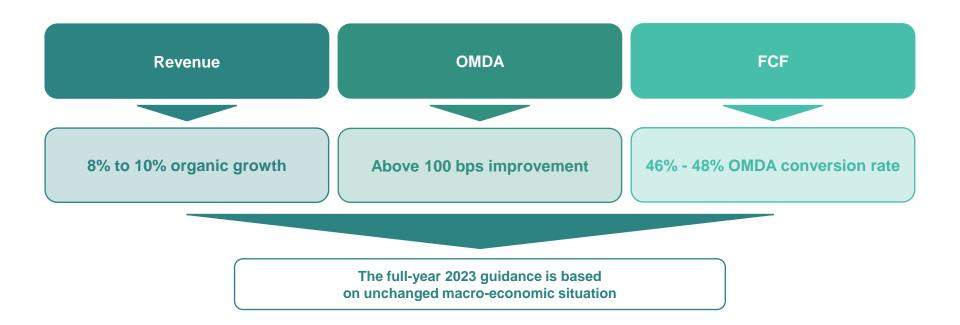
In €M	H1'23	H1'22*
(Net debt) / cash as of January 1st	(2,202)	(2,923)
Free Cash-flow	232	229
Acquisition net of disposals	143	(780)
Capital increase	2	11
Amortization of interests on convertible bonds	(6)	(6)
Others o.w. impact of TSS accounted in discontinued operations	(10) -	12 <i>(6)</i>
Reduction / (Increase) in net debt	361	(533)
(Net debt) / cash as of June 30th	(1,837)	(3,456)
LTM Net Debt / OMDA	1.6x	3.4x

- €143m positive impact from the remaining cash-in from TSS disposal received in January 2023, net of acquisitions of Banco Desio Card acquiring and OPP
- €1.84bn of net debt as of end H1'23 in line with the Group deleverage trajectory
- LTM Net Debt /OMDA of 1.6x
 vs. 3.4x LTM as of end June 2022

 ^{€232}m positive impact from free cash-flow

^{*} H1 2022 reported

FY 2023 guidance









Key take-aways

Good start of the year in line with our 2023 guidance

Very solid MS growth fuelled by market share gains and commercial dynamics reflecting enhanced competitive strengths from Ingenico integration

Strategic initiatives developing in line with expected roadmap with key milestones reached in the creation of the Crédit Agricole strategic partnership

Margin expansion as per plan resulting from synergies and operating leverage allowing to absorb inflation

Strong financial flexibility to pursue the payment market consolidation



FY 2023 guidance confirmed

H1 2023 execution







Thank you

For more information, please contact:

Laurent Marie

Group Head of Investor Relations M +33 7 84 50 18 90 laurent.marie@worldline.com

Benoit D'amécourt

Deputy Head of Investor Relations
M +33 6 75 51 41 47
benoit.damecourt@worldline.com



